Q4 & FY 2022 Earnings Presentation

15 February 2023

COSCO SHIPPING





This presentation has been prepared by Abu Dhabi Ports Company PJSC (the "Company") and is furnished on a confidential basis only for the use of the intended recipient and only for discussion purposes, may be amended and supplemented and may not be relied upon for the purposes of entering into any transaction. The information contained herein (other than any indicative terms) has been obtained from sources believed to be reliable but the Company does not represent or warrant that it is accurate and complete. The views reflected herein are those of the Company and are subject to change without notice. All projections, valuations and statistical analyses are provided to assist the recipient in the evaluation of the matters described herein. They may be based on subjective assessments and assumptions and may use one among alternative methodologies that produce different results and to the extent that they are based on historical information, they should not be relied upon as an accurate prediction of future performance.

Certain analysis is presented herein and is intended solely for purposes of indicating a range of outcomes that may result from changes in market parameters. It is not intended to suggest that any outcome is more likely than another, and it does not include all possible outcomes or the range of possible outcomes, one of which may be that the investment value declines to zero.

This presentation may include forward-looking statements that reflect the Company's intentions, beliefs or current expectations. Forward-looking statements involve all matters that are not historical and can be identified by the use of the words "may", "will", "would", "should", "expect", "intend", "estimate", "anticipate", "believe", "plans", "aims", "seeks" –and similar expressions or their negatives. Such statements are made on the basis of assumptions and expectations that the Company currently believes are reasonable, but could prove to be wrong.



Contents

- O1 Key Messages
- O2 Resilient Growth Equity Story
- O3 Strategy Update
- O4 Acquisitions Update
- **O5** Five Vertically Integrated Clusters
- 06 Financial Performance
- 07 Outlook / Guidance
- 08 Appendices





1. Key Messages

Continued strong organic growth, stepping up earnings accretive M&A activity

Strong Organic Growth, Busy Year for M&A Activity

Seven M&A transactions completed/announced in 2022

UAE and regional macro outlook remains positive and top down story supportive	Continued strong growth in Q4 2022 Revenue growth of +58% YoY to AED1.76bn EBITDA growth of +24% YoY to AED 546m Net Profit growth of +42% YoY to AED 365m	Strong business resilience with c.75% of FY 2022 revenue being LT/sticky recurring business
Continued to invest heavily in revenue generating organic capex as per plan 5Y capex plan (2023-27) of around AED15bn Front loaded project/contract-based capex AED1.42bn in Q4 2022 AED 5.63bn in FY 2022	Two additional M&A transactions announced in Q4 2022 Acquisition of 100% ownership of Noatum, a global logistics services provider, for an EV of EUR 660m Merger of KEZAD Communities with AI Eskan AI Jamae in an equity share swap transaction to create Abu Dhabi's largest integrated operators of staff accommodations	Balance Sheet still offers flexibility for further organic and inorganic growth Net Debt / EBITDA of 1.9x at the end of 2022

2. Resilient Growth Equity Story

Resilient business model built on a foundation of LT secured cash flows with triple play growth drivers



Resilient Growth Equity Story

Accelerating growth with a de-risk approach

Equity

Story

åÖö

Strong Balance Sheet

- Still room for higher leverage while maintaining investment grade credit rating
- AED 791m in cash at the end of 2022, AED 2.2bn still available under the existing RCF, and USD 2bn new RCF/M&A facility
- Net Debt / EBITDA of 1.9x at the end of 2022, around 3.3x post-completion of GFS, Noatum, and AI Eskan AI Jamae transactions at the end of 2023
- Well-managed debt maturity

Balance sheet can support future growth aspirations

Stable and Highly Predictable Revenues

- Landlord business model in our Ports and EC&FZ clusters
- LT partners/contracts/leases in the Maritime and Logistics clusters
- c.75% of LT/sticky recurring revenue in 2022

Supportive Macro & Top-Down Story
High oil prices and strong UAE GDP growth with outperforming non-oil sector expected in the foreseeable future

- Strong alignment with Abu Dhabi economic diversification and industrial/manufacturing strategies
- Government and SWF's supported business
- ADPG is Abu Dhabi's exclusive master developer and regulator of ports and related infrastructure
 ADPG is a key beneficiary of this favorable top-down story

Triple Play Growth

- 1st lever is the operational ramp-up of existing assets
- 2nd lever is the more than AED 15bn organic CapEx program planned for the next five years
- 3rd lever is M&A opportunities domestically and internationally

Complementary growth drivers to ensure strong growth delivery through the cycles

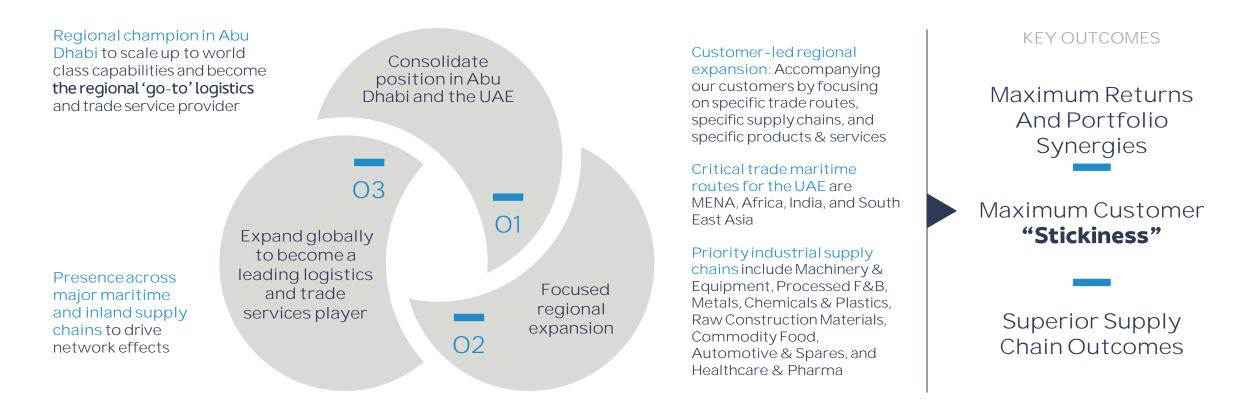


3. Strategy Update

Accelerating strategy to build supply chain density and resilience along key trade routes

-milli

A Three-Stage Growth Strategy With Clear Outcomes And Objectives







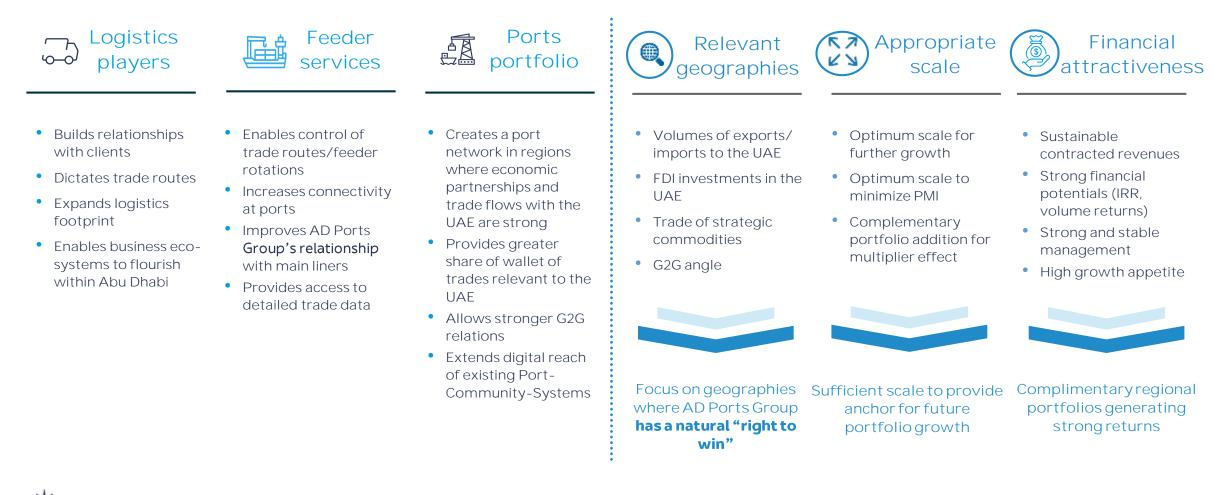






M&A Strategy: Focused Inorganic Expansion Strategy Anchored Around Well-Defined Criteria

Opportunistic complementary, synergetic, and value added investments will also be considered



4. Acquisition Update

Accelerating strategy to build supply chain density along key trade routes

Seven Acquisitions in 2022...

In feeder shipping, logistics, offshore services, port terminals, and EC&FZ staff accommodation

O3

Q1

Divetech

UAE-based topside-subsea solutions provider that offers installation, inspection, repair and maintenance services for ports and other maritime organisations

Alligator Shipping (ASCL)

UAE-based Non Vessel Owning Container Carrier (NVOCC) covering customers in the UAE and India

Safeen Subsea

 O^2

Partnership with NMDC to conduct offshore surveys and subsea services in the UAE and across the GCC region

IACC - Transmar and TCI

Transmar is an Egypt-based regional container shipping company that operates across the Middle East, Red Sea, Arabian Gulf and Eastern Coast of Africa

TCI is a terminal operator and stevedoring company with a strong focus on Adabiya Port in Egypt and specialised in project cargo handling, general cargo and container handling, heavy lift, industrial breakbulk as well as warehousing and storage facilities

GFS ⁽¹⁾

 $\bigcirc 4$

UAE-based global container shipping company that operates a 24 vessel fleet covering 20 services across 4 subregions: GCC, Red Sea, Indian Subcontinent, and South East Asia

Noatum⁽¹⁾

Integrated logistics operator offering end-to-end solutions to global customers, with presence in 26 countries across 5 continents. Involved in three complementary business units: Logistics, Maritime, and Port Terminals

Al Eskan Al Jamae⁽¹⁾

Merger of KEZAD Communities with Al Eskan Al Jamae to create Abu **Dhabi's largest integrated staff** accommodation owner and operator with a capacity of 135K beds



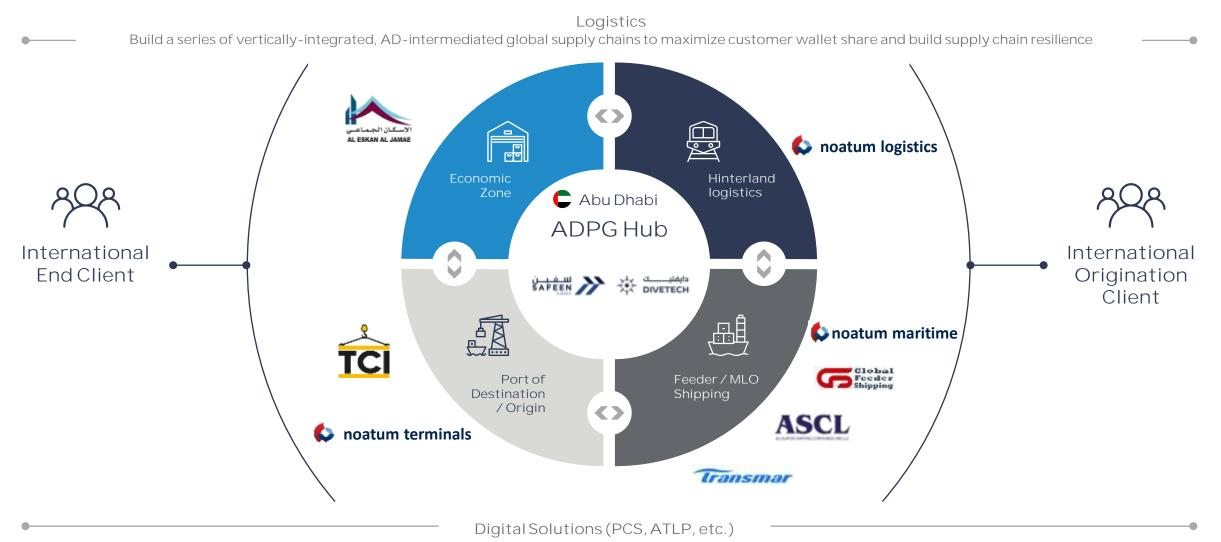
...Deploying AED 5.9bn

12% and 6% revenue and EBITDA contribution from completed acquisitions in 2022, respectively

	Divetech	ASCL	Safeen Subsea	IACC - Transmar & TCI	Al Eskan Al Jamae ⁽¹⁾	GFS ⁽¹⁾	Noatum ⁽¹⁾
Ownership	100%	100%	51%	70%	55% (TBC)	80%	100%
Purchase Consideration	AED 189m	AED 30m	AED 262m	AED 483m	Equity Share Swap	AED 2.7bn ⁽²⁾	AED 2.2bn ⁽²⁾
Consolidation Date	1st March 2022	1st March 2022	1st July 2022	1st September 2022	Q1 2023 ⁽²⁾	Q2 2023 ⁽²⁾	Q2 2023 ⁽²⁾
Rationale	Enhancing offshore service offering to better serve the fast- growing O&G industry in the GCC region	Densifying supply chain solutions by strengthening its feeder business	Enhancing offshore surveys and subsea service offering to better serve the fast- growing O&G industry in the GCC region	Enhancing feeder shipping business and connectivity in the Red Sea region	Widening and complementing service offering within EC&FZ cluster	Densifying supply chain solutions by globalizing the feeder shipping business	Densifying supply chain solutions by globalizing the logistics business
2022 Rev Contribution	AED 89m	AED 208m	AED 258m	AED 154m	NA	NA	NA
2022 EBITDA Contribution	AED 6m	AED 17m	AED 47m	AED 87m	NA	NA	NA



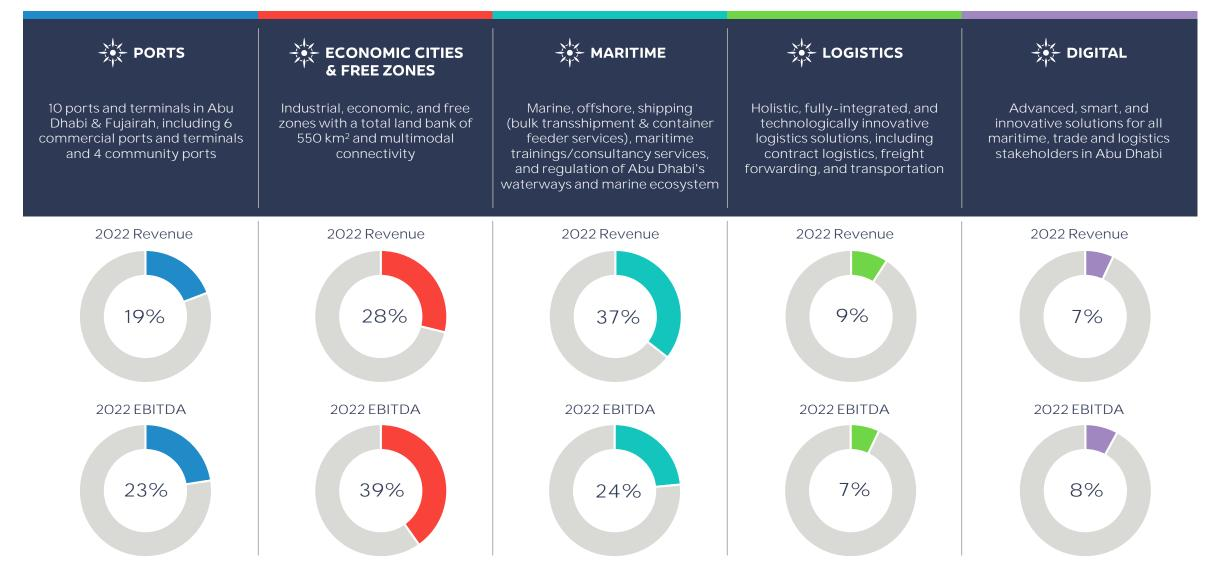
2022 Acquisitions in Line with AD Ports Group Strategy to Build Supply Chain Density and Resilience Along Key Trade Routes



5. Five Vertically Integrated Clusters

Building an ecosystem with cross selling opportunities and synergies

Five Vertically Integrated Clusters



6. Financial Performance

-354

AD PORTS GROUP

Consistent organic growth delivery with M&A layer on top of it

High Level View of Q4/FY 2022 Financial Performance

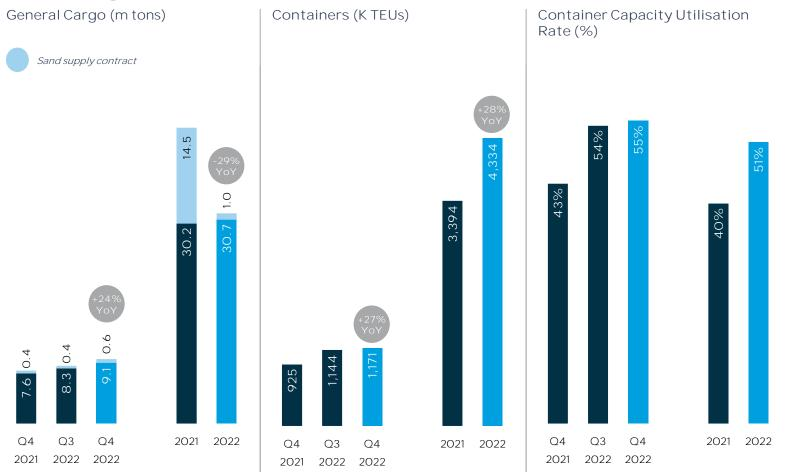
Consistent strong growth trajectory with robust financial performance





Ports Cluster KPIs

Solid general cargo volumes and strong underlying container volumes growth



2022 Operational Highlights

General Cargo Volumes: -29% YoY, +2% on LFL basis

- Unfavorable base effect from sand supply contract that ran from March to October 2021
- Positive upward QoQ trend on the back of bulk, EGA, and project cargo business
- South Quay and Khalifa Port Logistics (KPL) inauguration last December, bringing additional space for leases with dedicated quay wall/berths

Container Volumes: +28% YoY

- Gradual recovery from COVID-19 and supply chain disruptions
- Higher container utilization rates : 51% in 2022 vs. 40% in 2021 and 55% in Q4 2022 vs. 43% in Q4 2021 - driven by partner shipping lines gradually shifting their regional volumes to Khalifa Port in line with their contractual obligations
- Major capacity expansion of 3.6m TEUs completed by ADT and CSP in 2021
- 66% transshipment volumes, 34% O&D volumes

EC&FZ Cluster KPIs



New land leases going as planned; additional warehouse capacity

2022 Operational Highlights Land Leases (Net): +4.2 sq km for the year

- Supported by the strong macro environment and the alignment with Abu Dhabi economic diversification and industrial strategies
- Fast-growing industries include automotive, food processing and distribution, Agri-tech, (green) technology, pharmaceutical production and distribution, and retail
- Limited new land leases signed in Q4 2022 due to the uneven nature of the business

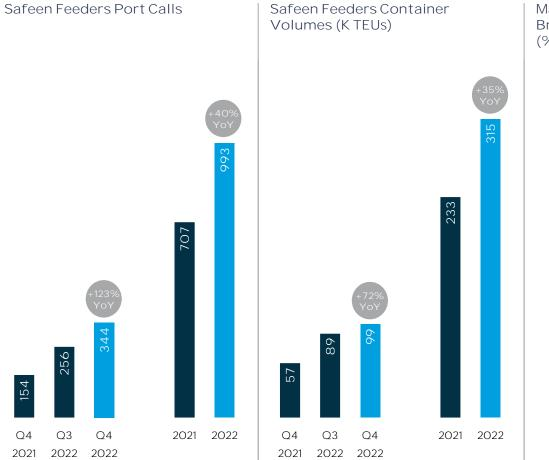
Warehouse Leases: +42% YoY

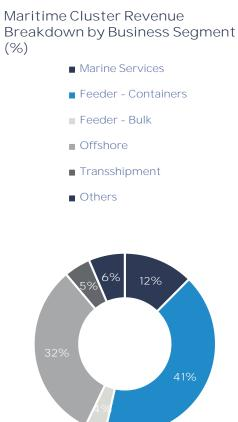
- 270K m2 of additional warehouses (including cold storage) came online in 2022 (+90% YoY in warehouse capacity), hence the mechanical drop in utilization
- Continued strong demand for warehouse/industrial space



Maritime Cluster KPIs

Firing on all cylinders





2022 Operational Highlights

- Driven by a combination of vessel fleet and service network expansion
- Number of owned and operated container and bulk vessels increased to 20 and 27, from 4 and 8 in 2021, respectively
- Number of services increased to 7 (including Transmar), from 2 at the end of 2021

Safeen Feeders Container Volumes: +35% YoY

• Driven by a 40% surge in port calls

Balanced Synergistic Portfolio of Maritime Businesses

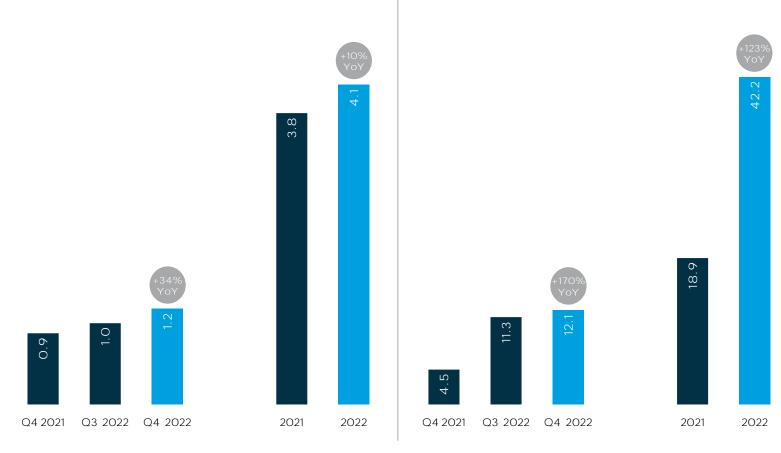
- Building a synergistic portfolio of assets with different market cycles to limit business performance volatility
- c.40% of total 2022 Maritime Cluster top line are LT/sticky revenues

Logistics & Digital Clusters KPIs

Noatum acquisition was the key highlight for the Logistics Cluster; Over 100m digital transactions since inception for the Digital Cluster

Single Window Transactions (m)

Polymers Volumes (m tons)



2022 Operational Highlights

Logistics Cluster Polymer Volumes: +10% YoY

- 5% YoY improvement in capture rate with largest customer
- COVID-19 impact on demand for polymers and lack of availability of containers fading out

Key development in the Logistics Cluster was the announcement of Noatum acquisition last November, globalizing the logistics business - Transaction is expected to be completed in Q2 2022

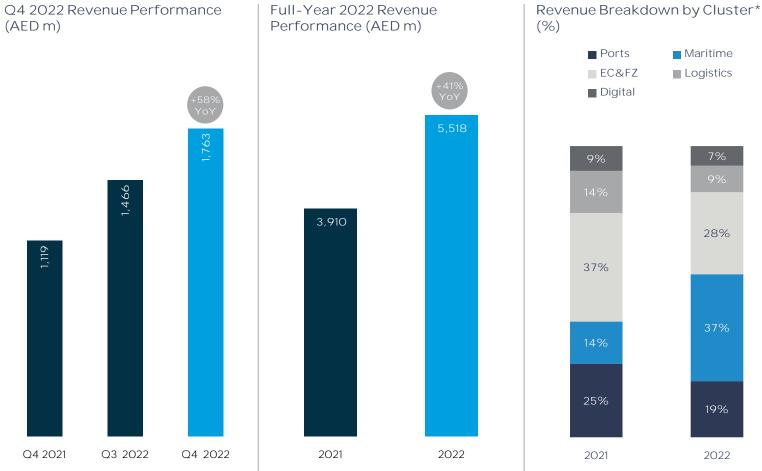
Digital Cluster Single Window Transactions: +123% YoY

• Over 100 million digital transactions facilitated through the Advanced Trade and Logistics Platform (ATLP), the singlewindow platform for trade in Abu Dhabi operated by Maqta Gateway, since inception



Revenue

Driven by the Maritime Cluster and acquisitions



*Excluding corporate costs and eliminations

7%

28%

37%

19%

2022

- Driven by a wider service offering and increased activity in new business segments
- Contribution from new acquisitions: Divetech, ASCL, Safeen Subsea, and Transmar, which accounted for 32% of total 2022 Maritime Cluster revenue
- c.40% of total 2022 Maritime Cluster top line are LT/sticky revenues

- Driven by previously signed leases, higher utilities revenues, and strong momentum in warehouses
- Revenue related to the lease of facilities for COVID-19 isolation and guarantine purposes

- Double-digit growth in concession fees and leases as well as strong rebound in the Ro-Ro and Cruise more than offset decline in General Cargo revenues, which benefited from the sand supply contract in 2021
- TCI acquisition contribution (AED 23m)

- Decline in vaccine business with easing of COVID-19
- Revision of contract with a key client from a ST, asset heavy to a LT, asset light model

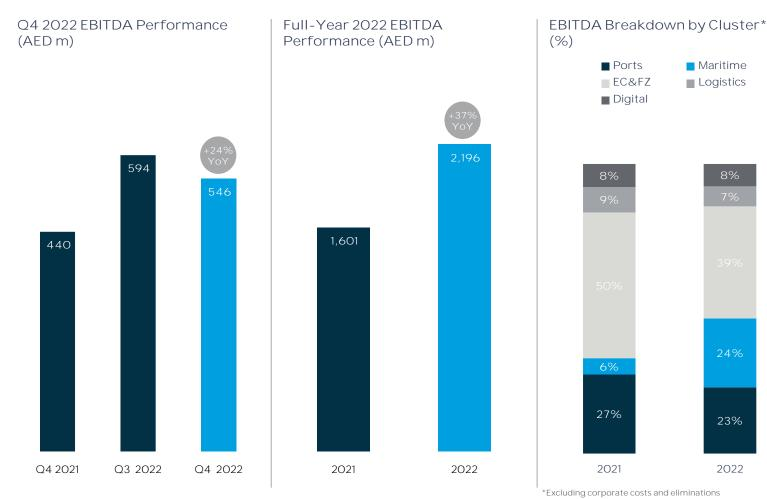
• Driven by development progress of various technology-led solutions for both internal and external stakeholders



EBITDA

AD PORTS GROUP

Driven by the Maritime and Ports Clusters as well as acquisitions



2022 Financial Highlights

Maritime Cluster: +453% YoY to AED 668m, +329% YoY on LFL basis

- Driven by strong top line growth
- Contribution from new acquisitions: Divetech, ASCL, Safeen Subsea, and Transmar, which accounted for c.22% of total 2022 Maritime Cluster EBITDA
- Building a portfolio of assets with different market cycles to limit margin volatility

EC&FZ Cluster: 0% YoY to AED 1,087m

• Impacted by specific one-off provisions related to legacy leases in ZonesCorp

Ports Cluster: +9% YoY to AED 642m

Driven by favorable product mix and operating leverage

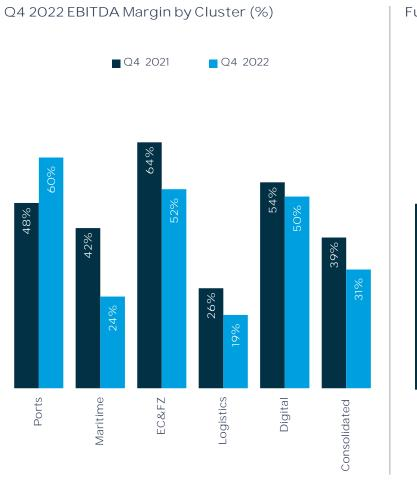
Logistics Cluster: +3% YoY to AED 194m

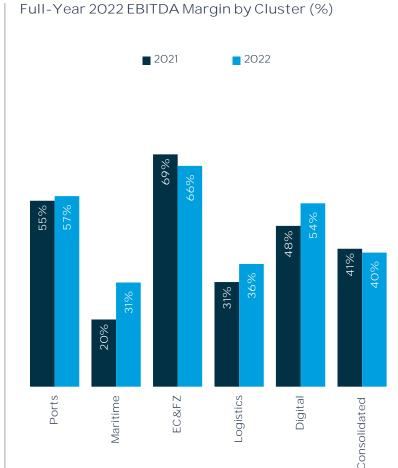
- One-off gain of AED 73m in Q1 2022 from the sale of a purpose-built warehouse as part of a new LT contract with a strategic customer
- Contribution from Aramex since Q1 2022

Digital Cluster: +27% YoY to AED 218m

EBITDA (Cont'd)

Impacted by lower-margin Maritime Cluster and acquisitions as well as provisions





2022 Financial Highlights

Ports, Maritime, Logistics, and Digital Clusters EBITDA margin improved while EC&FZ Cluster EBITDA Margin declined

EBITDA Margin of 39.8% vs. 40.9% in 2021

- Change in business mix has slightly weakened overall EBITDA Margin, with significantly higher contribution from lower-margin Maritime Cluster: largest revenue contributor with 37% of total revenue and 2nd largest EBITDA contributor with 24% of total EBITDA
- Lower EBITDA margin generated by acquired companies
- AED 142m of provisions split into AED 56m coming from ECL (Expected Credit Loss) and AED 86m one-off coming from specific provisions related to legacy leases in ZonesCorp
- On the positive side, share of results/profit from JVs/associate grew 484% to AED 171m with the addition of Aramex stake at the beginning of 2022 and improved performance of JVs

Guiding for 35-40% EBITDA Margin in the short to medium term

Balance Sheet

Balance sheet still offers flexibility for both organic and inorganic growth going forward

Historical Total Debt & Cash Historical Net Leverage¹ (x) **Debt Maturity** Positions ■ Total Debt (AED m) ■ Cash (AED m) RCF (AED m) Bond (AED m) 5,066 4 4,727 4,050 1,476 FY 2020 FY 2021 FY 2022 FY 2022 FY 2026 FY 2031 FY 2020 FY 2021

2022 Financial Highlights

'A+' credit rating by S&P Global and Fitch Ratings maintained after string of acquisitions

Aiming at maintaining investment grade rating

No Debt maturity before 2026

Net leverage of 3.3x post-completion of GFS, Noatum, and AI Eskan AI Jamae acquisitions as well as additional debt required for organic growth

The strategy is to utilize bonds as the predominant long-term funding vehicle with RCFs serving as a liquidity backstop



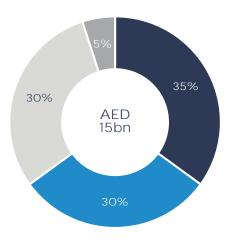
More than AED 15bn Organic Capex Program Over The Next Five Years

AED 5.63bn spent on organic revenue-generating CapEx in 2022

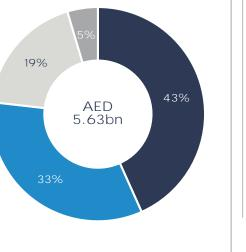
2022 CapEx Distribution

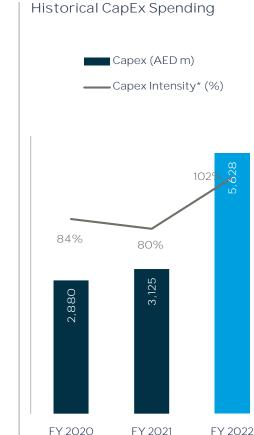
2023-27 5Y CapEx Program Distribution by Cluster

- Maritime
- Ports
- EC&FZ
- Logistics/Digital/Others









2022 Financial Highlights

Maritime, Ports, and EC&FZ Clusters were the biggest recipients of CapEx in 2022 and will remain so in the future

Ports

• Khalifa Port expansion (CMAT terminal) and Etihad Rail connection

EC&FZ

 BTS assets, warehouses, specialized industrial clusters (Metal Park / Wholesale Food Hub / Auto Hub) and unlocking of land

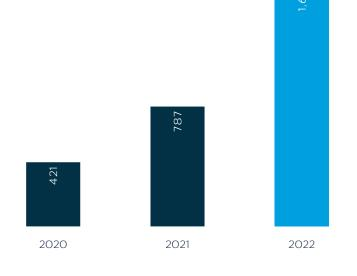
Maritime

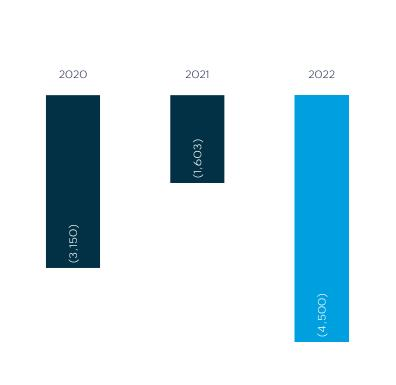
• Expansion of vessel fleet across all entities (mainly container, bulk and offshore)

Cash Flows

Negative FCFs due to heavy CapEx program and acquisitions

Historical Operating Cash Flow - OCF (AED m)





Historical Free Cash Flow to the Firm – FCFF (AED m)

2022 Financial Highlights

Higher 2022 OCF on improved working capital

Cash conversion of 74% in 2022 vs. 49% n 2021

Heavy organic CapEx spending and acquisitions weighed on FCFF in 2022



7. Outlook / Guidance

AD PORTS GROUP

Strong medium-term growth outlook in spite of turbulent macro environment and geopolitical tensions

Medium Term Guidance

Upgrading guidance on announced acquisitions in Q4 2022



Revenue

2022-27 5Y CAGR: 25-30%

- Organic revenue growth will be driven by Ports, EC&FZ, and Maritime Clusters
- Including acquisitions of GFS and Noatum as well as KEZAD Communities merger with AI Eskan AI Jamae



EBITDA

2022-27 5Y CAGR: 20-25%

- Ports, EC&FZ, and Digital Clusters to support overall margins while Maritime and Logistics Clusters will pull them down
- Revenue mix will determine where margins stabilize
- EBITDA Margin to trend down from 40-45% to 35-40% in the short to medium term



СарЕх

2023-275Y: AED ~15bn

- Main recipients by order of quantum: Maritime, EC&FZ, and Ports Clusters
- Ports: Khalifa Port expansion
- EC&FZ: BTS assets, industry hubs, and unlocking of land
- Maritime: Expansion of vessel fleet across all entities





8. Appendices

Cluster Deep Dive

Ports Cluster Landlord business model with commercially-backed expansion strategy

Main Business Operations

- 3 Container Terminals at Khalifa Port, 2 of them are operational and 1 is under development: JVs with MSC (51/49) - ADT, COSCO (10/90) - CSP, and CMA CGM (30/70) - CMAT, three of the world's top four shipping companies
- Ro-Ro Terminal at Khalifa Port: JV with Autoterminal (51/49)
- General Cargo
- 2 Cruise Passenger Terminals
- Warehousing, storage, and dry port facilities
- 15-35 years concession agreements, with fixed and variable concession fees
- Contractual obligation for the partner shipping lines to use their terminal at Khalifa Port for the majority of their regional container volumes
- Inflation-escalator clauses as part of the container terminal services agreements

Key Ops. Metrics / M&A

- Container capacity: 8.5m TEUs after adding 3.6m TEUs in 2021 (2.3m by ADT and 1.3m by CSP)
- 55% container capacity utilization in Q4-22 and 51% for the full year in 2022
- 66% transshipment and 34% O&D container volumes in 2022
- Ro-Ro volumes of 165K in 2022, +114% YoY
- c. 30m tonnes of general cargo volumes handled annually
- 237K cruise passengers in 2022, +286% YoY
- Acquisition of TCI in Egypt in Sept-22

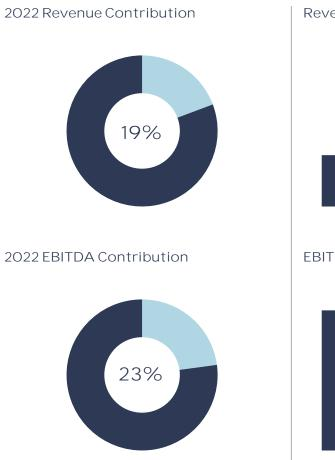
Growth Outlook

- Khalifa Port has a master plan to accommodate container volume capacity of up to 15m TEUs, but further future expansion will continue to be commercially-backed
- CSP has an expansion option to add container volume capacity of 1.3m TEUs in 2023/24
- CMAT will start operations in 2025, with initial container volume capacity of 1.8m TEUs and expansion option of 0.8m TEUs
- Operational ramp-up of South Quay and KPL at Khalifa Port, which were inaugurated last December
- Bulk liquid ACT terminal will start operations in Q3-23
- Etihad Rail induced volumes given increased intermodal freight transport across the UAE first and the GCC ultimately






Ports Cluster in Figures

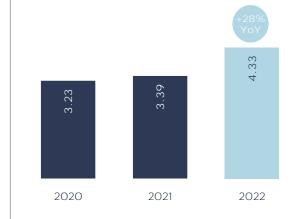




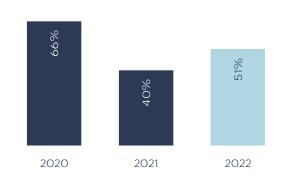












Economic Cities & Free Zones (ECFZ) Cluster Landlord business model with highly visible and predictable revenues

Main Business Operations

- Total land bank of 550 km²
- 108 km² of land bank developed and 98 km² of leasable land
- 572K m² of warehouses under management, including 93K m² of cold storage
- Managed staff accommodation capacity of 135K beds, including Al Eskan Al Jamae acquisition which is due for completion in Q1 2023, and regulatory oversight over 420K beds in total
- Gas distribution network of 82 km, with 300K MMBTU capacity/day
- 17 industrial and economic sectors, with key sectors being Building Materials, Metals, Automotive, Plastic & Polymers, Specialty Chemicals, Food & Agtech, Pharma, and High-Tech/Green Energy

Key Ops. Metrics / M&A

- 64 km² of leased land at the end of 2022, translating into a leasable land occupancy rate of 66%
- 70% occupancy rate for warehouses at the end of 2022, after adding 270K m2 in Q4 2022 (+90% capacity expansion)
- c. 1,850 customers of which c. 70% are industrial/manufacturing/logistics tenants
- 25-50 years land lease agreements: 38 years average lease length for land leases
- 4.4 years average lease length for warehouses
- 44.8m MMBTU gas volumes in 2022, +179% YoY

Growth Outlook

- Target of 3.5-4.0 km² of additional new leases (net) per year going forward
- 30 km ongoing gas network expansion over the coming years
- 19K m² of new commercial and retail areas at Rahayel Auto and Mobility City
- Specialized industrial clusters: 450K m² Metal Park, 3.3 km² Wholesale Food Hub, and 3.3 km² Auto Hub currently under development, expected to start operations by 2024



Economic Cities & Free Zones Cluster in Figures



Maritime Cluster Balanced Synergistic Portfolio of Marine, Shipping & Offshore Services

Main Business Operations

- SAFEEN Marine Services: Port & marine services, including tug and towing services, vessel traffic services, bunkering, etc.
- SAFEEN Transshipment: Emirates Global Aluminum (EGA) bulk LT transshipment contract through JV with Louis Dreyfus (LD) and Emirates Steel general cargo LT transshipment contract
- SAFEEN Feeders: Feeder services, providing enhanced regional and international port connectivity
- SAFEEN Offshore & Subsea: JV with Allianz Logistics Middle East (OFCO) for integrated onshore and offshore marine logistics services primarily serving the O&G industry and JV with NMDC (SAFEEN Surveys and Subsea) to conduct offshore surveys and subsea services regionally and internationally
- Abu Dhabi Maritime (ADM): Regulation of Abu Dhabi's waterways and marine ecosystem
- Abu Dhabi Maritime Academy (ADMA): Accredited training programs and consultancy services

Key Ops. Metrics / M&A Grow

- 8 co-owned vessels under JV with LD, 4 owned vessels for ESI, and 7 co-owned vessels under OFCO for offshore services
 - 20 container and (dry & liquid) bulk vessels owned under Safeen Feeders at the end of 2022
- Acquisition of NVOCC Alligator Shipping (ASCL) in Q1 2022
- Acquisition of Divetech, a topsidesubsea solutions provider in Q1 2022
- Acquisition of a 51% stake in SAFEEN Surveys and Subsea in Q2 2022
- Acquisition of Transmar in Q3 2022
- LT charter contracts with Salf Powertec involving 11 bulk vessels signed in Q2 & Q3 2022
- LT agreement with Invictus to own and operate 5 dry-bulk vessels in Q3 2022
- Cross-charter contract with Amaan Baghdad to deploy three VLCCs and one MR Tanker for fuel oil transport and storage signed in Oct-22

Growth Outlook

- Acquisition of 25+ additional vessels over the coming years across all asset classes
- Subject to regulatory approvals, GFS acquisition announced in Nov-22 should be completed in Q2 2023

أكاديمية أبوظبى البحرية **ABU DHABI MARITIME** ACADEMV ----- OFCO DIVETECH 👥 مجموعــة ســفيــن SAFEEN GROUP SAFEEN ≽ Śafeen ờ Transmar **آھ** LouisDrevfus ASCL Feeder

أبــوظــبــي البــحـريـــة ABU DHABI MARITIME

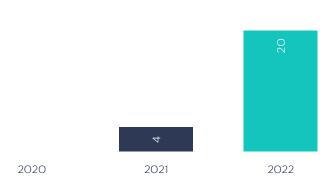


Maritime Cluster in Figures

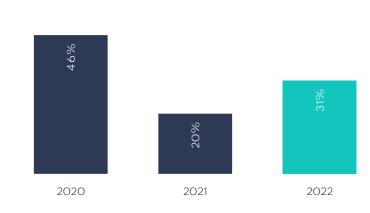
2022 Revenue Contribution 37% 2022 EBITDA Contribution 24%



Owned Container and Bulk Vessels



EBITDA Margin (%)



AD PORTS GROUP

Logistics Cluster Leveraging growth in Ports, ECFZ, and Maritime Clusters

Main Business Operations

- Core logistics services, including transportation, distribution, contract logistics and freight forwarding
- Acquisition of MICCO in 2019
- LT contract with Borouge for transport, warehousing, and value added services
- Logistics contracts with Rafed, Hope Consortium, and Silal to support Abu Dhabi government's food, pharmaceutical, and vaccine security programs
- Pharmaceutical distribution business started in 2022

Key Ops. Metrics / M&A

Close to 500K m² of logistics storage

• Handled over 4m tons annually of

polymers cargo operations and

warehousing for Borouge in 2022

• 22.32% stake in Aramex in early 2022

under management, including c.60K

c.375 trucks & vehicles

m² of cold storage

Growth Outlook

- Focus on improving operational performance, profitability and cross-selling logistics to clients across the portfolio
- Additional volumes from Borouge with expansion of PP5 in 2022 and Borouge 4 in 2025
- Subject to regulatory approvals, Noatum acquisition announced in Nov-22 should be completed in Q2 2023











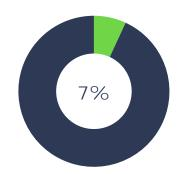


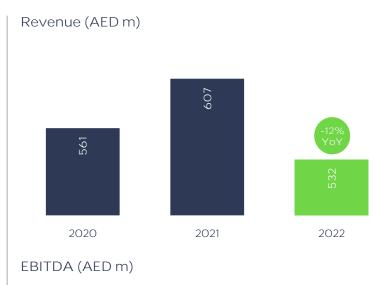
Logistics Cluster in Figures

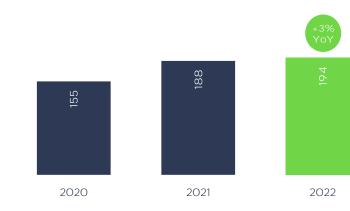
2022 Revenue Contribution



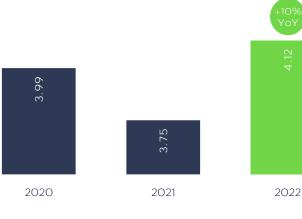
2022 EBITDA Contribution



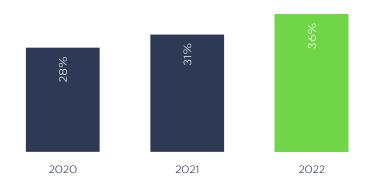








EBITDA Margin (%)



AD PORTS GROUP

Digital Cluster Inducing and optimising trade as well as enhancing productivity

Main Business Operations

- Maqta Gateway, a 100% subsidiary of the Digital Cluster, was established in 2016
- Maqta Gateway developed and operates our Port Community System (PCS) and the emirate-wide Advanced Trade & Logistics Platform (ATLP)
- ATLP is a single-window solution designed to unify trade and logistics services across Abu Dhabi, including sea, land, air, industrial & free zones
- ATLP proprietary technology aims at reducing costs and speeding up the movement of goods through the supply chain for our customers, and increases overall transparency across the entire supply chain
- Margo Hub was established by Maqta Gateway in 2019 as a comprehensive digital logistics marketplace and aggregator. Margo Hub provides a wide range of logistics solutions, including warehousing, truck looking, air and sea freight, express parcel, and lastmile delivery

Key Ops. Metrics / M&A

- 40 government clients in the UAE
- Over 100m digital transactions conducted through the ATLP since inception

Growth Outlook

- Continued investments in technology across AD Ports Group clusters to further enable their Digital Transformations
- 5 international single-window and PCS implementation projects in the pipeline at various stages of scoping and contracting
- New growth opportunities in ecommerce fulfillment and last mile digital integration



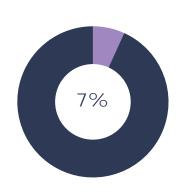




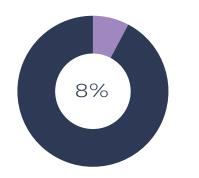


Digital Cluster in Figures

2022 Revenue Contribution

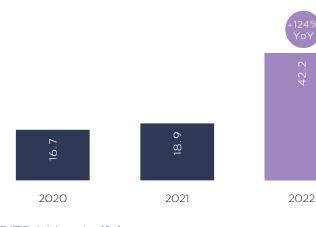


2022 EBITDA Contribution

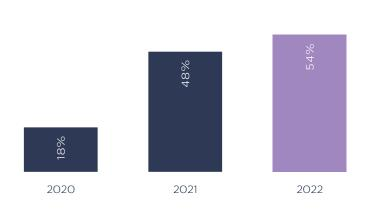




Single Window Transactions (m)



EBITDA Margin (%)



AD PORTS GROUP

Committed to ESG



Board Of Directors

Overseeing the conduct of business and supervision of management



H.E. Falah Mohammad Al Ahbabi Chairman

Chairman of Abu Dhabi Department of Municipalities and Transport; Member of Abu Dhabi Executive Council



Khalifa Sultan Al Suwaidi Board Member Vice-Chairman Chief Executive Officer at Abu Dhabi

Chief Executive Officer at Abu Dhabi Growth Fund (ADG); Chairman of Agthia Group



H.E. Mohamed Ibrahim Al Hammadi Board Member Managing Director & Chief Executive Officer of the Emirates Nuclear Energy Corporation (ENEC)



Mohamed Juma Al Shamisi Managing Director and Group CEO

Joined in 2008, held several senior positions, appointed CEO in 2014. 20 years of maritime and logistics industry experience. Chairman of Aramex, ADNEC and KIZAD. Board member of Etihad Rail.



Jasim Husain Thabit Board Member Managing Director and Group Chief Executive Officer at TAQA; Board Member at EWEC



Mansour Mohamed Abdulqader Al Mulla Board Member Managing Director and Chief Executive Officer at EDGE Group



Ms. Najeeba Al Jabri Board Member Vice President – Technical Midstream of the Emirates Global Aluminium Group



Management Team

Deep bench of experienced industry experts leading the transformational journey of AD Ports Group



Mohamed Juma Al Shamisi Managing Director & Group CEO

- Joined in 2008
- Appointed CEO in 2014
- Chairman of Aramex, ADNEC and KIZAD
- 20 years of maritime and logistics industry experience



Abdullah Al Hameli CEO of Economic Cities & Free Zones Cluster

- Joined in 2008 with more than 15 years of experience in corporate functions, including HR and administration and finance
- Previous experience with DMT and ADT.



Martin Aarup Chief Financial Officer

- Joined in 2019 with over 20 years of finance experience in the shipping, ports and logistics industry
- Previously Head of Global Finance Operations for Marquard & Bahls Group, Group CFO of Oiltanking Group and APAC Regional CFO of APM Terminals, Maersk



Ross Thompson Chief Strategy & Growth Officer

- Joined in 2016 with over 18 years of international senior management experience
- Previously Group Sales Director of Peel Ports, UK and American President Lines



Emil Pellicer General Counsel

- Joined in 2010 with over 23 years of legal experience
- Board member of KIZAD, Autoterminal Khalifa Port, MICCO and AD Ports Operating Company
- Previous experience include seven years as counsel for Allen & Overy LLP.



Capt. Ammar Mubarak Al Shaiba Acting CEO of Maritime Cluster & SAFEEN Group


- Joined in 2013 in the Harbour Master Division
- Leads the development of marine services, shipping operations and assets



Farook Al Zeer

Chairman of Logistics Cluster

- Joined in 2022 with over 40 years of experience in the logistics and freight forwarding sector across the MENA region
- Previous senior positions with supply chain leader DB Schenker and global transport company Kuehne + Nagel



Dr. Noura Al Dhaheri CEO of Digital Cluster

- Joined in 2014 as a intern
- Implemented the first Port Community System (PCS) in the UAE, and developed the Advanced Trade & Logistics Platform (ATLP).



Saif Al Mazrouei CEO of Ports Cluster

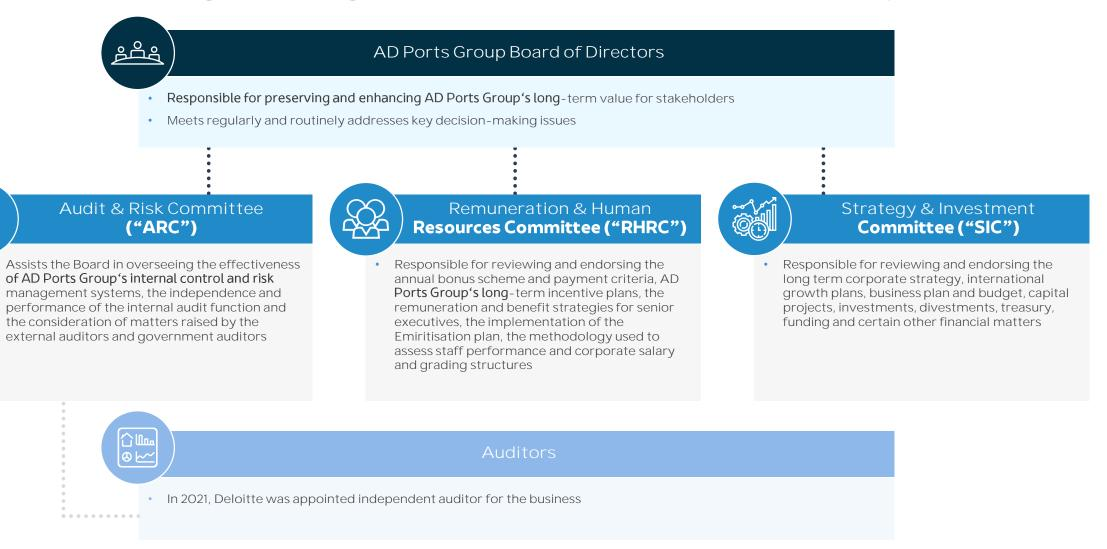
- Joined in 2019 with over 20 years of experience in ports and shipping businesses
- Previously CEO of Abu Dhabi Terminals (ADT) and Board Member of Al Habtoor Group
- Chairman of ADT and Autoterminal Khalifa Port and Board Member of SAFEEN Feeders and SERDAL.





Comprehensive Governance Structure

Committed to the highest level of governance standards in line with international best practice





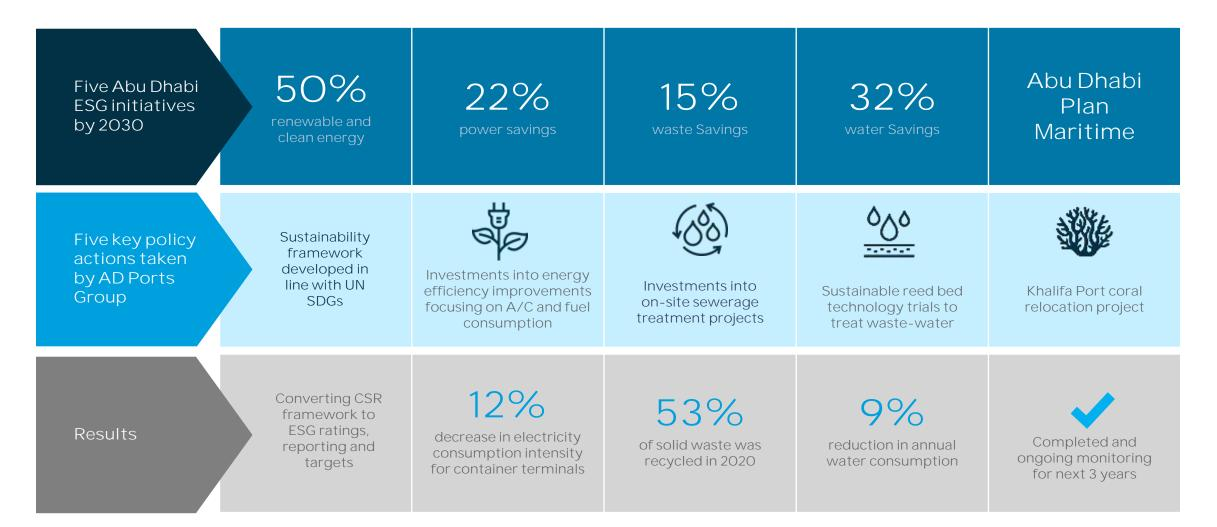
-| |||⟩

Sustainability Strategy Based On Three Key Pillars



ESG Is Embedded In The Business And Linked To AD's Targets

Futureproofing our business, formalising activities to meet global standards and ratings







Thank you

adportsgroup.com @adportsgroup

